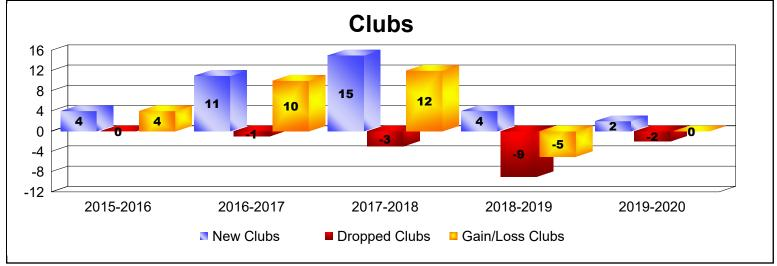
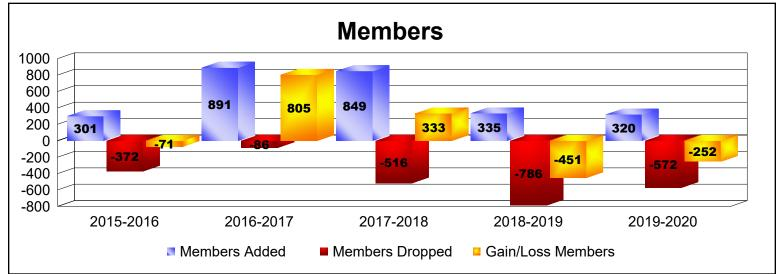
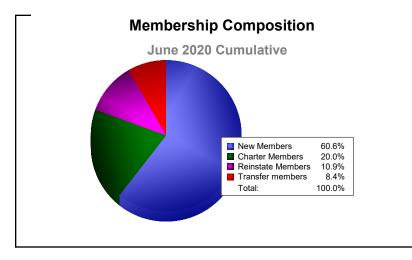
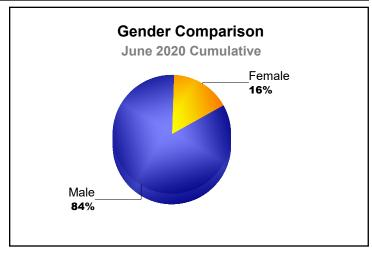
District 320 G As of June 2020 Cumulative

Year	New Clubs	Dropped Clubs	Gain/ Loss Clubs	New Members	Charter Members	Reinstate Members	Transfer Members	Total Member Added	Total Members Dropped	Gain/ Loss Members
2015-2016	4	0	4	190	106	5	0	301	-372	-71
2016-2017	11	-1	10	601	272	18	0	891	-86	805
2017-2018	15	-3	12	490	328	22	9	849	-516	333
2018-2019	4	-9	-5	196	118	20	1	335	-786	-451
2019-2020	2	-2	0	194	64	35	27	320	-572	-252
Average	7	-3	4	334	178	20	7	539	-466	73









MBR0065 Page 1 of 1 7/7/2020 3:46:30AM